

## Canada Agriculture and Food Museum

## **Animal illustration cards**

#### For Teachers

The farm animal illustrations can be used for various stations and group activities to help students learn about farm animals.

#### Notes:

- Print and photocopy these cards on single sided paper.
- The cards can also be used as colouring sheets.

### **Animals included**



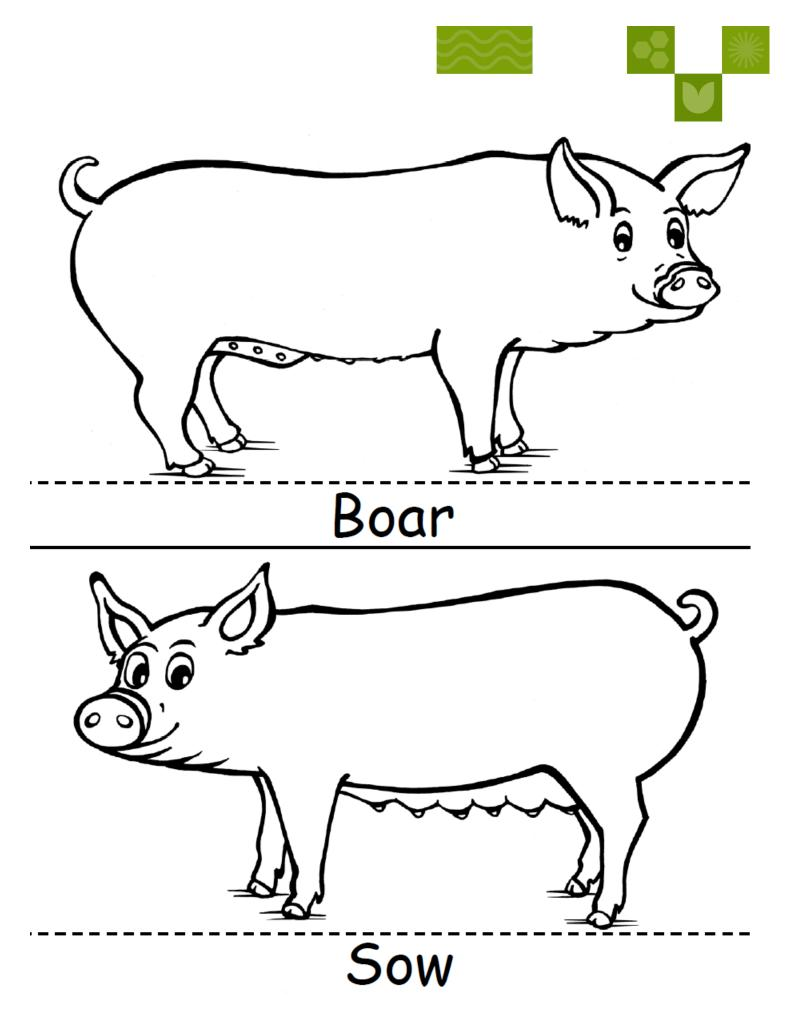












Pig	Male: boar Female: sow Young: piglet	Turkey	Male: tom Female: hen Young: poult
Goat	Male: buck Female: doe Young: kid	Chicken	Male: rooster Female: hen Young: chick
Sheep	Male: ram Female: ewe Young: lamb	Duck	Male: drake Female: duck Young: duckling
Cow	Male: bull Female: cow Young: calf	Horse	Male: stallion Female: mare Young: foal
Rabbit	Male: buck Female: doe Young: kit	Honeybee	Male: drone Fertile female: queen Infertile female: worker













# Buck

Doe











Kit


Lamb
































Mare

Stallion







#### This lesson plan was produced by the Canada Agriculture and Food Museum.

View all of Ingenium's learning resources on our website.